

Queensland Government Statistician's Office

# Employment by occupation, March quarter 2024

Source: ABS, Labour force, Australia, detailed, released 28 March 2024, 10:30 am AEST

#### Key data

### Table 1 Employed persons by occupation (annual change<sup>(a)</sup>)

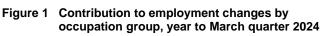
Occupation	Qld	Aus
	<u> </u>	
Managers	3.2	0.7
Professionals	4.3	4.5
Technicians and trades workers	3.8	2.1
Community and personal service workers	3.0	5.5
Clerical and administrative workers	4.7	5.6
Sales workers	-2.2	1.9
Machinery operators and drivers	3.3	2.0
Labourers	1.0	1.2
Total	3.0	3.3

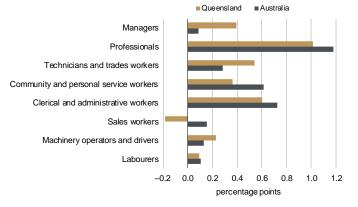
(a) Year to March quarter 2024 on year to March quarter 2023.

### **Main findings**

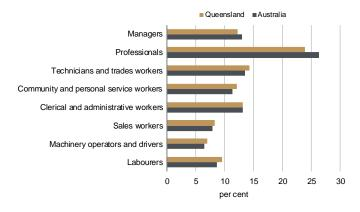
Note: Data in this brief are based on 4-quarter moving averages.

- In the February reference month of March quarter 2024, there were 2,875,012 employed persons in Queensland, which accounted for 20.3% of Australia's total employment.
- Over the year to March quarter 2024, the largest percentage increase in employment in Queensland occurred in the occupation group *Clerical and administrative workers* (up 4.7%), followed by *Professionals* (up 4.3%). In Australia, the largest percentage increase occurred in the occupation group *Clerical and administrative workers* (up 5.6%).
- Over the year to March quarter 2024, the occupation group *Professionals* recorded the largest contribution to employment changes in Queensland (1.0 percentage points), followed by *Clerical and administrative workers* (0.6 percentage point). In comparison, the occupation group *Sales workers* recorded the largest detraction in Queensland (-0.2 percentage point) (Figure 1).
- During March quarter 2024, the occupation group *Professionals* had the largest percentage of total employment in Queensland (23.9%), followed by *Technicians and trades workers* (14.2%). The largest percentage in total employment in Australia was also in *Professionals* (26.3%) (Figure 2).





## Figure 2 Percentage of employed persons by occupation of employment, March quarter 2024



#### Notes

The labour force statistics presented in this brief are based on a sample and are subject to sampling error. As such these estimates will exhibit, in some cases, large volatility in quarterly changes. Extreme caution should be used when making inferences from these estimates.

Occupation was coded to the ABS 2013 v1.2 Australian and New Zealand Standard Classification of Occupations (ANZSCO).



