Queensland Government Statistician's Office



# Regional labour force – Logan - Beaudesert SA4, Mar 23


Source: ABS, Labour force, Australia, detailed, released 20 April 2023, 11:30 am (AEST)

Table 1 Labour force status, Logan - Beaudesert SA4

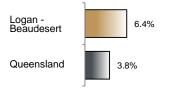
	Year ending			Annual change	
	Mar 22	Feb 23	Mar 23		
	— persons —			persons	%
Total employed	174,400	181,000	181,500	7,100	4.1
Total unemployed	14,800	12,800	12,500	-2,300	-15.6
Total labour force	189,200	193,800	194,000	4,800	2.5
Not in the labour force	96,200	99,900	100,400	4,200	4.4
Total persons 15+	285,400	293,600	294,400	9,000	3.2
Participation rate (%)	66.3	66.0	65.9		-0.4 (a)
Unemployment rate (%)	7.8	6.6	6.4		-1.4 (a)

(a) Percentage point change.

### Employment growth, annual



#### **Unemployment rate**



### Key data

Employment (annual change)	↑ 4.1%
Unemployment rate	6.4%
Unemployment rate (annual change)↓	1.4 ppt
Participation rate	.65.9%

ppt = percentage point

## **Main findings**

Note: Due to the high standard errors associated with regional labour force survey data, the ABS and QGSO recommend using 12-month averages to reduce the volatility of the underlying original data.

All data in this brief are based on 12-month moving averages.

- The number of employed persons in Logan Beaudesert SA4 in March 2023 was 181,500 persons, an increase of 7,100 employed persons, or 4.1% over the year (Figure 1).
- The unemployment rate in Logan Beaudesert SA4 in March 2023 was 6.4 per cent, a decrease of 1.4 percentage points over the year. The unemployment rate for this area was the third-highest of all 19 SA4s within Queensland (Figure 2).
- The participation rate in Logan Beaudesert SA4 in March 2023 was 65.9 per cent, a decrease of 0.4 percentage point over the year (Table 1).

SA4 = Statistical Area Level 4 (ASGS 2016 edition)

Notes (refer to website for more detailed notes):

Data for Queensland as a whole are provided for reference purposes only.

The labour force statistics presented in this brief are on a sample basis and will include a sampling error.

Totals may differ due to rounding. Figures are rounded to nearest 100 persons. Calculations are based on pre-rounded figures.

Figure 1 Annual change in employment, Logan - Beaudesert SA4

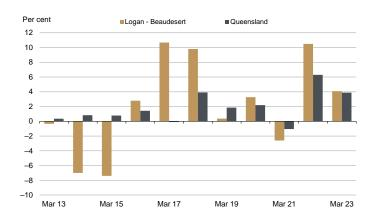


Figure 2 Unemployment rate by SA4, March 2023

