Queensland Government Statistician's Office



# Regional labour force - Logan - Beaudesert SA4, Apr 23

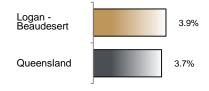
Source: ABS, Labour force, Australia, detailed, released 25 May 2023, 11:30 am (AEST)

Table 1 Labour force status, Logan - Beaudesert SA4

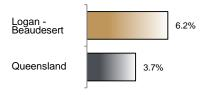
	Year ending			Annual change	
	Apr 22	Mar 23	Apr 23		
	_	– persons —		persons	%
Total employed	175,800	181,500	182,700	6,900	3.9
Total unemployed	14,600	12,500	12,000	-2,600	-17.7
Total labour force	190,400	194,000	194,800	4,300	2.3
Not in the labour force	95,600	100,400	100,500	4,800	5.0
Total persons 15+	286,100	294,400	295,200	9,100	3.2
Participation rate (%)	66.6	65.9	66.0		-0.6 (a)
Unemployment rate (%)	7.7	6.4	6.2		-1.5 (a)

(a) Percentage point change.

### Employment growth, annual



#### **Unemployment rate**



### Key data

Employment (annual change)1	3.9%
Unemployment rate	
Unemployment rate (annual change) ↓	1.5 ppt
Participation rate	66.0%

ppt = percentage point

## **Main findings**

Note: Due to the high standard errors associated with regional labour force survey data, the ABS and QGSO recommend using 12-month averages to reduce the volatility of the underlying original data.

All data in this brief are based on 12-month moving averages.

- The number of employed persons in Logan Beaudesert SA4 in April 2023 was 182,700 persons, an increase of 6,900 employed persons, or 3.9% over the year (Figure 1).
- The unemployment rate in Logan Beaudesert SA4 in April 2023 was 6.2 per cent, a decrease of 1.5 percentage points over the year. The unemployment rate for this area was the third-highest of all 19 SA4s within Queensland (Figure 2).
- The participation rate in Logan Beaudesert SA4 in April 2023 was 66.0 per cent, a decrease of 0.6 percentage point over the year (Table 1).

SA4 = Statistical Area Level 4 (ASGS 2016 edition)

Notes (refer to website for more detailed notes):

Data for Queensland as a whole are provided for reference purposes only.

The labour force statistics presented in this brief are on a sample basis and will include a sampling error.

Totals may differ due to rounding. Figures are rounded to nearest 100 persons. Calculations are based on pre-rounded figures.

Figure 1 Annual change in employment, Logan - Beaudesert SA4

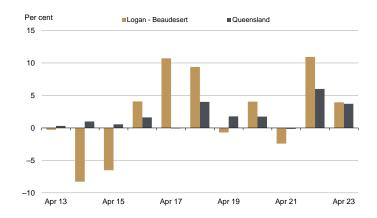


Figure 2 Unemployment rate by SA4, April 2023

