Queensland Government Statistician's Office

QUEENSLAND TREASURY

Regional labour force – Ipswich SA4, Jun 23


Source: ABS, Labour force, Australia, detailed, released 27 July 2023, 11:30 am (AEST)

Table 1 Labour force status, Ipswich SA4

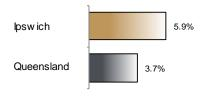
| | Year ending | | | Annual change | |
|-------------------------|-------------|---------|---------|---------------|----------|
| | Jun 22 | May 23 | Jun 23 | | |
| | — persons — | | | persons | % |
| Total employed | 184,400 | 190,000 | 191,000 | 6,600 | 3.6 |
| Total unemployed | 12,500 | 12,200 | 12,000 | -500 | -3.6 |
| Total labour force | 196,900 | 202,200 | 203,000 | 6,100 | 3.1 |
| Not in the labour force | 95,400 | 100,300 | 100,500 | 5,200 | 5.4 |
| Total persons 15+ | 292,300 | 302,500 | 303,500 | 11,300 | 3.9 |
| Participation rate (%) | 67.4 | 66.8 | 66.9 | | -0.5 (a) |
| Unemployment rate (%) | 6.3 | 6.0 | 5.9 | | -0.4 (a) |

(a) Percentage point change.

Employment growth, annual



Unemployment rate



Key data

| Employment (annual change) | |
|-----------------------------------|-------|
| Unemployment rate | 5.9% |
| Unemployment rate (annual change) | |
| Participation rate | 66.9% |

ppt = percentage point

Main findings

Note: Due to the high standard errors associated with regional labour force survey data, the ABS and QGSO recommend using 12-month averages to reduce the volatility of the underlying original data.

All data in this brief are based on 12-month moving averages.

- The number of employed persons in Ipswich SA4 in June 2023 was 191,000 persons, an increase of 6,600 employed persons, or 3.6% over the year (Figure 1).
- The unemployment rate in Ipswich SA4 in June 2023 was 5.9 per cent, a decrease of 0.4 percentage point over the year. The unemployment rate for this area was the second-highest of all 19 SA4s within Queensland (Figure 2).
- The participation rate in Ipswich SA4 in June 2023 was 66.9 per cent, a decrease of 0.5 percentage point over the year (Table 1).

SA4 = Statistical Area Level 4 (ASGS 2016 edition)

Notes (refer to website for more detailed notes):

Data for Queensland as a whole are provided for reference purposes only.

The labour force statistics presented in this brief are on a sample basis and will include a sampling error.

Totals may differ due to rounding. Figures are rounded to nearest 100 persons. Calculations are based on pre-rounded figures.

Figure 1 Annual change in employment, Ipswich SA4

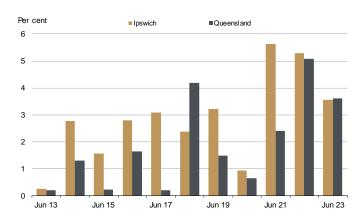


Figure 2 Unemployment rate by SA4, June 2023

