Queensland Government Statistician's Office



Regional labour force - Logan - Beaudesert SA4, Jun 23


Source: ABS, Labour force, Australia, detailed, released 27 July 2023, 11:30 am (AEST)

Table 1 Labour force status, Logan - Beaudesert SA4

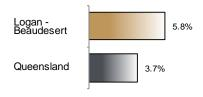
	Year ending			Annual change	
	Jun 22	May 23	Jun 23		
	_	– persons —		persons	%
Total employed	178,900	185,200	186,900	8,000	4.5
Total unemployed	13,900	12,100	11,500	-2,400	-17.4
Total labour force	192,800	197,300	198,400	5,600	2.9
Not in the labour force	94,700	99,600	99,500	4,700	5.0
Total persons 15+	287,600	296,900	297,900	10,300	3.6
Participation rate (%)	67.1	66.4	66.6		-0.4 (a)
Unemployment rate (%)	7.2	6.1	5.8		-1.4 (a)

(a) Percentage point change.

Employment growth, annual



Unemployment rate



Key data

Employment (annual change)	个 4.5%
Unemployment rate	5.8%
Unemployment rate (annual change)	↓ 1.4 ppt
Participation rate	66.6%

ppt = percentage point

Main findings

Note: Due to the high standard errors associated with regional labour force survey data, the ABS and QGSO recommend using 12-month averages to reduce the volatility of the underlying original data.

All data in this brief are based on 12-month moving averages.

- The number of employed persons in Logan Beaudesert SA4 in June 2023 was 186,900 persons, an increase of 8,000 employed persons, or 4.5% over the year (Figure 1).
- The unemployment rate in Logan Beaudesert SA4 in June 2023 was 5.8 per cent, a decrease of 1.4 percentage points over the year. The unemployment rate for this area was the third-highest of all 19 SA4s within Queensland (Figure 2).
- The participation rate in Logan Beaudesert SA4 in June 2023 was 66.6 per cent, a decrease of 0.4 percentage point over the year (Table 1).

SA4 = Statistical Area Level 4 (ASGS 2016 edition)

Notes (refer to website for more detailed notes):

Data for Queensland as a whole are provided for reference purposes only.

The labour force statistics presented in this brief are on a sample basis and will include a sampling error.

Totals may differ due to rounding. Figures are rounded to nearest 100 persons. Calculations are based on pre-rounded figures.

Figure 1 Annual change in employment, Logan - Beaudesert SA4

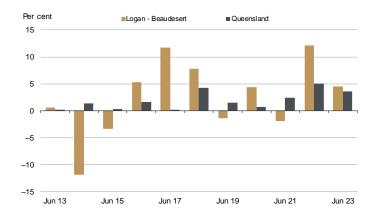


Figure 2 Unemployment rate by SA4, June 2023

