
Queensland Government Statistician's Office



Regional labour force - Mackay - Isaac - Whitsunday SA4, Jun 23

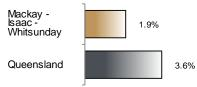
Source: ABS, Labour force, Australia, detailed, released 27 July 2023, 11:30 am (AEST)

Table 1 Labour force status, Mackay - Isaac - Whitsunday SA4

	Year ending			Annual change	
	Jun 22	May 23	Jun 23		
	— persons —			persons	%
Total employed	105,000	107,200	107,000	2,000	1.9
Total unemployed	2,600	2,800	3,100	500	17.8
Total labour force	107,600	110,000	110,100	2,500	2.3
Not in the labour force	41,500	43,700	44,100	2,600	6.3
Total persons 15+	149,100	153,700	154,200	5,100	3.4
Participation rate (%)	72.2	71.6	71.4		-0.8 (a)
Unemployment rate (%)	2.5	2.6	2.8		0.4 (a)

(a) Percentage point change.

Employment growth, annual



Unemployment rate



Key data

Employment (annual change)	1.9%
Unemployment rate	2.8%
Unemployment rate (annual change)	
Participation rate	71.4%

ppt = percentage point

Main findings

Note: Due to the high standard errors associated with regional labour force survey data, the ABS and QGSO recommend using 12-month averages to reduce the volatility of the underlying original data.

All data in this brief are based on 12-month moving averages.

- The number of employed persons in Mackay Isaac -Whitsunday SA4 in June 2023 was 107,000 persons, an increase of 2,000 employed persons, or 1.9% over the year (Figure 1).
- The unemployment rate in Mackay Isaac Whitsunday SA4 in June 2023 was 2.8 per cent, an increase of 0.4 percentage point over the year. The unemployment rate for this area was the sixth-lowest of all 19 SA4s within Queensland (Figure 2).
- The participation rate in Mackay Isaac Whitsunday SA4 in June 2023 was 71.4 per cent, a decrease of 0.8 percentage point over the year (Table 1).

SA4 = Statistical Area Level 4 (ASGS 2016 edition)

Notes (refer to website for more detailed notes):

Data for Queensland as a whole are provided for reference purposes only.

The labour force statistics presented in this brief are on a sample basis and will include a sampling error.

Totals may differ due to rounding. Figures are rounded to nearest 100 persons. Calculations are based on pre-rounded figures.

Figure 1 Annual change in employment, Mackay - Isaac - Whitsunday SA4

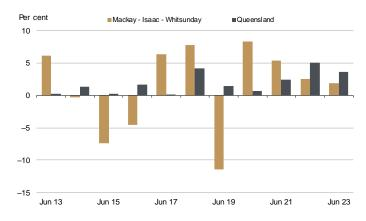


Figure 2 Unemployment rate by SA4, June 2023

