Queensland Government Statistician's Office



Regional labour force - Logan - Beaudesert SA4, Jul 23

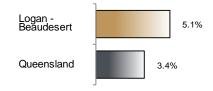
Source: ABS, Labour force, Australia, detailed, released 24 August 2023, 11:30 am (AEST)

Table 1 Labour force status, Logan - Beaudesert SA4

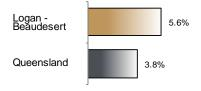
	Year ending			Annual change	
	Jul 22	Jun 23	Jul 23		
	— persons —			persons	%
Total employed	179,900	186,900	189,200	9,300	5.1
Total unemployed	13,600	11,500	11,200	-2,400	-17.9
Total labour force	193,500	198,400	200,300	6,800	3.5
Not in the labour force	94,800	99,500	98,500	3,700	3.9
Total persons 15+	288,300	297,900	298,900	10,600	3.7
Participation rate (%)	67.1	66.6	67.0		-0.1 (a)
Unemployment rate (%)	7.0	5.8	5.6		-1.5 (a)

(a) Percentage point change.

Employment growth, annual



Unemployment rate



Key data

Employment (annual change)	↑ 5.1%
Unemployment rate	
Unemployment rate (annual change)	
Participation rate	

ppt = percentage point

Main findings

Note: Due to the high standard errors associated with regional labour force survey data, the ABS and QGSO recommend using 12-month averages to reduce the volatility of the underlying original data.

All data in this brief are based on 12-month moving averages.

- The number of employed persons in Logan Beaudesert SA4 in July 2023 was 189,200 persons, an increase of 9,300 employed persons, or 5.1% over the year (Figure 1).
- The unemployment rate in Logan Beaudesert SA4 in July 2023 was 5.6 per cent, a decrease of 1.5 percentage points over the year. The unemployment rate for this area was the third-highest of all 19 SA4s within Queensland (Figure 2).
- The participation rate in Logan Beaudesert SA4 in July 2023 was 67.0 per cent, a decrease of 0.1 percentage point over the year (Table 1).

SA4 = Statistical Area Level 4 (ASGS 2016 edition)

Notes (refer to website for more detailed notes):

Data for Queensland as a whole are provided for reference purposes only.

The labour force statistics presented in this brief are on a sample basis and will include a sampling error.

Totals may differ due to rounding. Figures are rounded to nearest 100 persons. Calculations are based on pre-rounded figures.

Figure 1 Annual change in employment, Logan - Beaudesert SA4

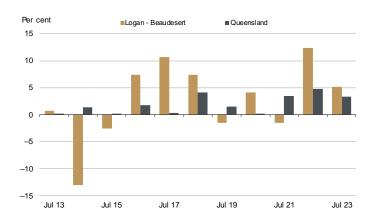


Figure 2 Unemployment rate by SA4, July 2023

