


Queensland Government Statistician's Office



Regional labour force – Moreton Bay - South SA4, Aug 23

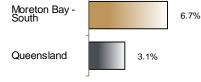
Source: ABS, Labour force, Australia, detailed, released 21 September 2023, 11:30 am (AEST)

Table 1 Labour force status, Moreton Bay - South SA4


| | Year ending | | | Annual change | |
|-------------------------|-------------|---------|---------|---------------|----------|
| | Aug 22 | Jul 23 | Aug 23 | | |
| | — persons — | | | persons | % |
| Total employed | 119,500 | 127,700 | 127,600 | 8,100 | 6.7 |
| Total unemployed | 4,500 | 4,100 | 4,400 | -100 | -2.4 |
| Total labour force | 124,000 | 131,800 | 132,000 | 7,900 | 6.4 |
| Not in the labour force | 50,400 | 48,000 | 48,300 | -2,000 | -4.0 |
| Total persons 15+ | 174,400 | 179,800 | 180,300 | 5,900 | 3.4 |
| Participation rate (%) | 71.1 | 73.3 | 73.2 | | 2.1 (a) |
| Unemployment rate (%) | 3.6 | 3.1 | 3.3 | | -0.3 (a) |

(a) Percentage point change.

Employment growth, annual Moreton Bay -



Unemployment rate



Key data

| Employment (annual change) | 个 6.7% |
|-----------------------------------|-------------|
| Unemployment rate | 3.3% |
| Unemployment rate (annual change) | . ↓ 0.3 ppt |
| Participation rate | 73.2% |

ppt = percentage point

Main findings

Note: Due to the high standard errors associated with regional labour force survey data, the ABS and QGSO recommend using 12-month averages to reduce the volatility of the underlying original data.

All data in this brief are based on 12-month moving averages.

- The number of employed persons in Moreton Bay South SA4 in August 2023 was 127,600 persons, an increase of 8,100 employed persons, or 6.7% over the year (Figure 1).
- The unemployment rate in Moreton Bay South SA4 in August 2023 was 3.3 per cent, a decrease of 0.3 percentage point over the year. The unemployment rate for this area was the ninth-lowest of all 19 SA4s within Queensland (Figure 2).
- The participation rate in Moreton Bay South SA4 in August 2023 was 73.2 per cent, an increase of 2.1 percentage points over the year (Table 1).

SA4 = Statistical Area Level 4 (ASGS 2016 edition)

Notes (refer to website for more detailed notes):

Data for Queensland as a whole are provided for reference purposes only.

The labour force statistics presented in this brief are on a sample basis and will include a sampling error.

Totals may differ due to rounding. Figures are rounded to nearest 100 persons. Calculations are based on pre-rounded figures.

Figure 1 Annual change in employment, Moreton Bay - South SA4

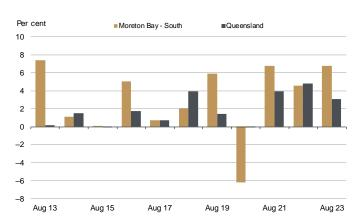


Figure 2 Unemployment rate by SA4, August 2023

