

Queensland Government Statistician's Office



Regional labour force – Townsville SA4, Sep 23

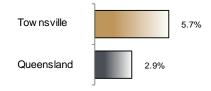
Source: ABS, Labour force, Australia, detailed, released 26 October 2023, 10:30 am (AEST)

Table 1 Labour force status, Townsville SA4

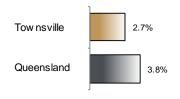
	Year ending			Annual change	
	Sep 22	Aug 23	Sep 23		
	— persons —			persons	%
Total employed	128,100	134,300	135,400	7,300	5.7
Total unemployed	3,400	3,800	3,700	300	7.4
Total labour force	131,500	138,000	139,100	7,600	5.8
Not in the labour force	57,800	55,900	55,300	-2,500	-4.3
Total persons 15+	189,300	193,900	194,400	5,100	2.7
Participation rate (%)	69.5	71.2	71.6		2.1 (a)
Unemployment rate (%)	2.6	2.7	2.7		0.0 (a)

(a) Percentage point change.

Employment growth, annual



Unemployment rate



Key data

Employment (annual change)	↑ 5.7%
Unemployment rate	2.7%
Unemployment rate (annual change)	
Participation rate	71.6%

ppt = percentage point

Main findings

Note: Due to the high standard errors associated with regional labour force survey data, the ABS and QGSO recommend using 12-month averages to reduce the volatility of the underlying original data.

All data in this brief are based on 12-month moving averages.

- The number of employed persons in Townsville SA4 in September 2023 was 135,400 persons, an increase of 7,300 employed persons, or 5.7% over the year (Figure 1).
- The unemployment rate in Townsville SA4 in September 2023 was 2.7 per cent, unchanged over the year. The unemployment rate for this area was the lowest of all 19 SA4s within Queensland (Figure 2).
- The participation rate in Townsville SA4 in September 2023 was 71.6 per cent, an increase of 2.1 percentage points over the year (Table 1).

SA4 = Statistical Area Level 4 (ASGS 2016 edition)

Notes (refer to website for more detailed notes):

Data for Queensland as a whole are provided for reference purposes only.

The labour force statistics presented in this brief are on a sample basis and will include a sampling error.

Totals may differ due to rounding. Figures are rounded to nearest 100 persons. Calculations are based on pre-rounded figures.

Figure 1 Annual change in employment, Townsville SA4

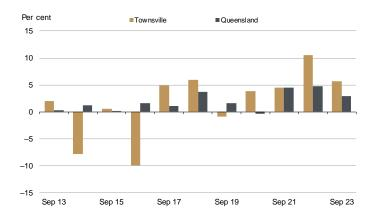


Figure 2 Unemployment rate by SA4, September 2023

