Queensland Government Statistician's Office



Regional labour force – Brisbane - North SA4, Oct 23

Source: ABS, Labour force, Australia, detailed, released 23 November 2023, 10:30 am (AEST)

Table 1 Labour force status, Brisbane - North SA4


| | Year ending | | | Annual change | |
|-------------------------|-------------|---------|---------|---------------|----------|
| | Oct 22 | Sep 23 | Oct 23 | | |
| | — persons — | | | persons | % |
| Total employed | 134,200 | 128,100 | 127,400 | -6,800 | -5.0 |
| Total unemployed | 4,000 | 4,100 | 4,300 | 200 | 6.1 |
| Total labour force | 138,200 | 132,100 | 131,700 | -6,500 | -4.7 |
| Not in the labour force | 50,300 | 60,500 | 61,400 | 11,100 | 22.0 |
| Total persons 15+ | 188,500 | 192,700 | 193,100 | 4,600 | 2.4 |
| Participation rate (%) | 73.3 | 68.6 | 68.2 | | -5.1 (a) |
| Unemployment rate (%) | 2.9 | 3.1 | 3.3 | | 0.3 (a) |

(a) Percentage point change.

Employment growth, annual



Unemployment rate



Key data

| Employment (annual change) | ↓ 5.0% |
|-----------------------------------|-----------|
| Unemployment rate | 3.3% |
| Unemployment rate (annual change) | ↑ 0.3 ppt |
| Participation rate | 68.2% |
| | |

ppt = percentage point

Main findings

Note: Due to the high standard errors associated with regional labour force survey data, the ABS and QGSO recommend using 12-month averages to reduce the volatility of the underlying original data.

All data in this brief are based on 12-month moving averages.

- The number of employed persons in Brisbane North SA4 in October 2023 was 127,400 persons, a decrease of 6,800 employed persons, or 5.0% over the year (Figure 1).
- The unemployment rate in Brisbane North SA4 in October 2023 was 3.3 per cent, an increase of 0.3 percentage point over the year. The unemployment rate for this area was the seventh-lowest of all 19 SA4s within Queensland (Figure 2).
- The participation rate in Brisbane North SA4 in October 2023 was 68.2 per cent, a decrease of 5.1 percentage points over the year (Table 1).

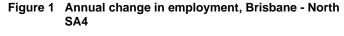
SA4 = Statistical Area Level 4 (ASGS 2016 edition)

Notes (refer to website for more detailed notes):

Data for Queensland as a whole are provided for reference purposes only.

The labour force statistics presented in this brief are on a sample basis and will include a sampling error.

Totals may differ due to rounding. Figures are rounded to nearest 100 persons. Calculations are based on pre-rounded figures.



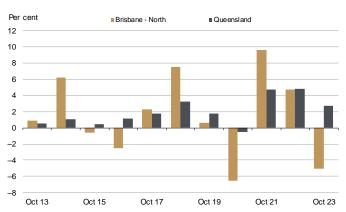


Figure 2 Unemployment rate by SA4, October 2023

