
Queensland Government Statistician's Office



## Regional labour force - Mackay - Isaac - Whitsunday SA4, Oct 23

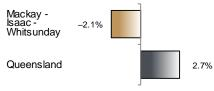
Source: ABS, Labour force, Australia, detailed, released 23 November 2023, 10:30 am (AEST)

Table 1 Labour force status, Mackay - Isaac - Whitsunday SA4

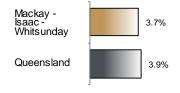
	Year ending			Annual change	
	Oct 22	Sep 23	Oct 23		
	— persons —			persons	%
Total employed	108,700	106,200	106,400	-2,300	-2.1
Total unemployed	2,400	3,800	4,100	1,700	72.2
Total labour force	111,000	110,000	110,500	-600	-0.5
Not in the labour force	39,700	45,700	45,700	6,000	15.3
Total persons 15+	150,700	155,700	156,200	5,500	3.6
Participation rate (%)	73.7	70.6	70.7		-2.9 (a)
Unemployment rate (%)	2.1	3.5	3.7		1.6 (a)

(a) Percentage point change.

## Employment growth, annual



#### **Unemployment rate**



### Key data

Employment (annual change)	2.1%
Unemployment rate	3.7%
Unemployment rate (annual change) ↑ 1	l.6 ppt
Participation rate	70.7%

# Main findings

ppt = percentage point

Note: Due to the high standard errors associated with regional labour force survey data, the ABS and QGSO recommend using 12-month averages to reduce the volatility of the underlying original data.

All data in this brief are based on 12-month moving averages.

- The number of employed persons in Mackay Isaac -Whitsunday SA4 in October 2023 was 106,400 persons, a decrease of 2,300 employed persons, or 2.1% over the year (Figure 1).
- The unemployment rate in Mackay Isaac Whitsunday SA4 in October 2023 was 3.7 per cent, an increase of 1.6 percentage points over the year. The unemployment rate for this area was the ninth-highest of all 19 SA4s within Queensland (Figure 2).
- The participation rate in Mackay Isaac Whitsunday SA4 in October 2023 was 70.7 per cent, a decrease of 2.9 percentage points over the year (Table 1).

SA4 = Statistical Area Level 4 (ASGS 2016 edition)

Notes (refer to website for more detailed notes):

Data for Queensland as a whole are provided for reference purposes only.

The labour force statistics presented in this brief are on a sample basis and will include a sampling error.

Totals may differ due to rounding. Figures are rounded to nearest 100 persons. Calculations are based on pre-rounded figures.

Figure 1 Annual change in employment, Mackay - Isaac - Whitsunday SA4

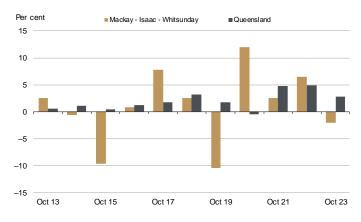


Figure 2 Unemployment rate by SA4, October 2023

