

Queensland Government Statistician's Office

Regional labour force – Brisbane - South SA4, Nov 23

Source: ABS, Labour force, Australia, detailed, released 21 December 2023, 10:30 am (AEST)

Table 1 Labour force status, Brisbane - South SA4

	Year ending			Annual change	
	Nov 22	Oct 23	Nov 23		
	-	– persons —		persons	%
Total employed	209,900	215,900	215,900	6,100	2.9
Total unemployed	7,500	7,800	7,900	400	4.8
Total labour force	217,400	223,700	223,800	6,400	3.0
Not in the labour force	94,900	95,900	96,500	1,600	1.7
Total persons 15+	312,300	319,600	320,300	8,000	2.6
Participation rate (%)	69.6	70.0	69.9		0.3 (a)
Unemployment rate (%)	3.4	3.5	3.5		0.1 (a)

(a) Percentage point change.

Employment growth, annual






Figure 1 Annual change in employment, Brisbane - South SA4

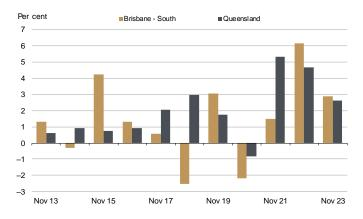
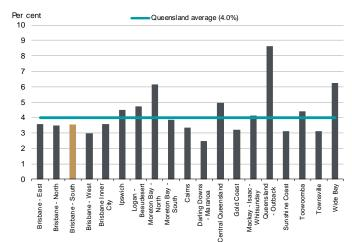


Figure 2 Unemployment rate by SA4, November 2023



Key data

Employment (annual change)	↑ 2.9%
Unemployment rate	
Unemployment rate (annual change)	
Participation rate	69.9%
ant an anna a shat	

ppt = percentage point

Main findings

Note: Due to the high standard errors associated with regional labour force survey data, the ABS and QGSO recommend using 12-month averages to reduce the volatility of the underlying original data.

All data in this brief are based on 12-month moving averages.

- The number of employed persons in Brisbane South SA4 in November 2023 was 215,900 persons, an increase of 6,100 employed persons, or 2.9% over the year (Figure 1).
- The unemployment rate in Brisbane South SA4 in November 2023 was 3.5 per cent, an increase of 0.1 percentage point over the year. The unemployment rate for this area was the eighth-lowest of all 19 SA4s within Queensland (Figure 2).
- The participation rate in Brisbane South SA4 in November 2023 was 69.9 per cent, an increase of 0.3 percentage point over the year (Table 1).

SA4 = Statistical Area Level 4 (ASGS 2016 edition)

Notes (refer to website for more detailed notes):

Data for Queensland as a whole are provided for reference purposes only.

The labour force statistics presented in this brief are on a sample basis and will include a sampling error.

Totals may differ due to rounding. Figures are rounded to nearest 100 persons. Calculations are based on pre-rounded figures.

