


Queensland Government Statistician's Office



Regional labour force – Moreton Bay - South SA4, Nov 23


Source: ABS, Labour force, Australia, detailed, released 21 December 2023, 10:30 am (AEST)

Table 1 Labour force status, Moreton Bay - South SA4


		-			
	Year ending			Annual change	
	Nov 22	Oct 23	Nov 23		
	— persons —			persons	%
Total employed	122,800	127,600	127,400	4,600	3.8
Total unemployed	3,500	5,000	5,100	1,600	46.3
Total labour force	126,300	132,600	132,500	6,200	4.9
Not in the labour force	49,300	48,500	49,100	-100	-0.3
Total persons 15+	175,600	181,100	181,700	6,100	3.5
Participation rate (%)	71.9	73.2	72.9		1.0 (a)
Unemployment rate (%)	2.8	3.8	3.8		1.1 (a)

(a) Percentage point change.

Employment growth, annual



Unemployment rate



Key data

Employment (annual change)	↑ 3.8%
Unemployment rate	3.8%
Unemployment rate (annual change) ↑	1.1 ppt
Participation rate	72.9%

ppt = percentage point

Main findings

Note: Due to the high standard errors associated with regional labour force survey data, the ABS and QGSO recommend using 12-month averages to reduce the volatility of the underlying original data.

All data in this brief are based on 12-month moving averages.

- The number of employed persons in Moreton Bay South SA4 in November 2023 was 127,400 persons, an increase of 4,600 employed persons, or 3.8% over the year (Figure 1).
- The unemployment rate in Moreton Bay South SA4 in November 2023 was 3.8 per cent, an increase of 1.1 percentage points over the year. The unemployment rate for this area was the ninth-highest of all 19 SA4s within Queensland (Figure 2).
- The participation rate in Moreton Bay South SA4 in November 2023 was 72.9 per cent, an increase of 1.0 percentage point over the year (Table 1).

SA4 = Statistical Area Level 4 (ASGS 2016 edition)

Notes (refer to website for more detailed notes):

Data for Queensland as a whole are provided for reference purposes only.

The labour force statistics presented in this brief are on a sample basis and will include a sampling error.

Totals may differ due to rounding. Figures are rounded to nearest 100 persons. Calculations are based on pre-rounded figures.

Figure 1 Annual change in employment, Moreton Bay - South SA4

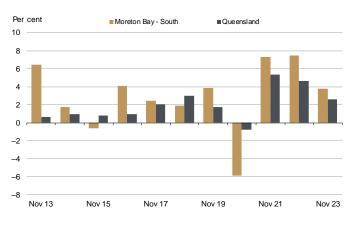


Figure 2 Unemployment rate by SA4, November 2023

