



Queensland Government Statistician's Office

Regional labour force - Toowoomba SA4, Dec 23

Source: ABS, Labour force, Australia, detailed, released 25 January 2024, 10:30 am (AEST)

Table 1 Labour force status, Toowoomba SA4

	Year ending			Annual change	
	Dec 22	Nov 23	Dec 23		
	-	– persons —		persons	%
Total employed	75,800	78,800	78,300	2,400	3.2
Total unemployed	3,900	3,600	3,900	100	1.5
Total labour force	79,700	82,400	82,200	2,500	3.1
Not in the labour force	54,200	55,200	55,800	1,600	2.9
Total persons 15+	133,900	137,700	138,000	4,100	3.1
Participation rate (%)	59.5	59.9	59.6		0.0 (a)
Unemployment rate (%)	4.9	4.4	4.8		–0.1 (a)

(a) Percentage point change.

Employment growth, annual




Figure 1 Annual change in employment, Toowoomba SA4

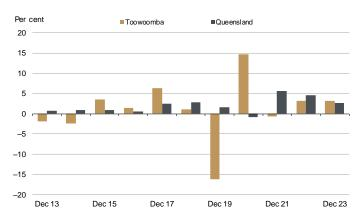
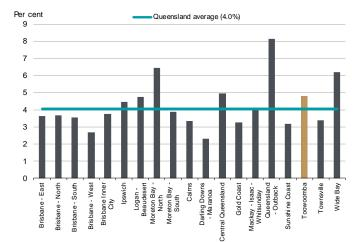


Figure 2 Unemployment rate by SA4, December 2023



Key data

Employment (annual change)	↑ 3.2%
Unemployment rate	
Unemployment rate (annual change)	
Participation rate	
and a subscription and at	

ppt = percentage point

Main findings

Note: Due to the high standard errors associated with regional labour force survey data, the ABS and QGSO recommend using 12-month averages to reduce the volatility of the underlying original data.

All data in this brief are based on 12-month moving averages.

- The number of employed persons in Toowoomba SA4 in December 2023 was 78,300 persons, an increase of 2,400 employed persons, or 3.2% over the year (Figure 1).
- The unemployment rate in Toowoomba SA4 in December 2023 was 4.8 per cent, a decrease of 0.1 percentage point over the year. The unemployment rate for this area was the fifth-highest of all 19 SA4s within Queensland (Figure 2).
- The participation rate in Toowoomba SA4 in December 2023 was 59.6 per cent, unchanged over the year (Table 1).

SA4 = Statistical Area Level 4 (ASGS 2016 edition)

Notes (refer to website for more detailed notes):

Data for Queensland as a whole are provided for reference purposes only. The labour force statistics presented in this brief are on a sample basis and will include a sampling error.

Totals may differ due to rounding. Figures are rounded to nearest 100 persons. Calculations are based on pre-rounded figures.

