

Queensland Government Statistician's Office

Regional labour force - Ipswich SA4, Feb 24

Source: ABS, Labour force, Australia, detailed, released 28 March 2024, 10:30 am (AEST)

Table 1 Labour force status, Ipswich SA4

| | • | | | | |
|-------------------------|-------------|-------------|---------|---------------|----------|
| | Year ending | | | Annual change | |
| | Feb 23 | Jan 24 | Feb 24 | | |
| | - | – persons — | | persons | % |
| Total employed | 185,000 | 196,300 | 197,500 | 12,500 | 6.7 |
| Total unemployed | 13,100 | 9,000 | 9,300 | -3,700 | -28.6 |
| Total labour force | 198,100 | 205,300 | 206,800 | 8,700 | 4.4 |
| Not in the labour force | 101,300 | 105,500 | 105,100 | 3,800 | 3.7 |
| Total persons 15+ | 299,400 | 310,900 | 311,900 | 12,500 | 4.2 |
| Participation rate (%) | 66.2 | 66.0 | 66.3 | | 0.1 (a) |
| Unemployment rate (%) | 6.6 | 4.4 | 4.5 | | –2.1 (a) |

(a) Percentage point change.

Employment growth, annual




Figure 1 Annual change in employment, Ipswich SA4

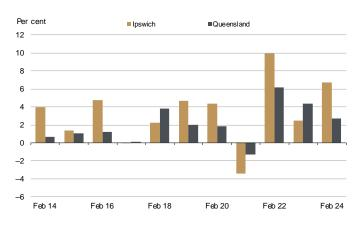
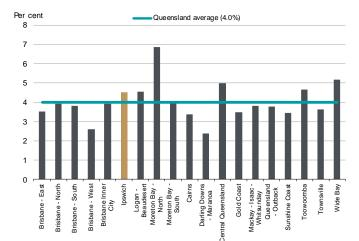


Figure 2 Unemployment rate by SA4, February 2024



Key data

| Employment (annual change) | 个 6.7% |
|-----------------------------------|-------------|
| Unemployment rate | 4.5% |
| Unemployment rate (annual change) | . ↓ 2.1 ppt |
| Participation rate | 66.3% |
| and a second as a stat | |

ppt = percentage point

Main findings

Note: Due to the high standard errors associated with regional labour force survey data, the ABS and QGSO recommend using 12-month averages to reduce the volatility of the underlying original data.

All data in this brief are based on 12-month moving averages.

- The number of employed persons in Ipswich SA4 in February 2024 was 197,500 persons, an increase of 12,500 employed persons, or 6.7% over the year (Figure 1).
- The unemployment rate in Ipswich SA4 in February 2024 was 4.5 per cent, a decrease of 2.1 percentage points over the year. The unemployment rate for this area was the sixthhighest of all 19 SA4s within Queensland (Figure 2).
- The participation rate in Ipswich SA4 in February 2024 was 66.3 per cent, an increase of 0.1 percentage point over the year (Table 1).

SA4 = Statistical Area Level 4 (ASGS 2016 edition)

Notes (refer to website for more detailed notes):

Data for Queensland as a whole are provided for reference purposes only.

The labour force statistics presented in this brief are on a sample basis and will include a sampling error.

Totals may differ due to rounding. Figures are rounded to nearest 100 persons. Calculations are based on pre-rounded figures.

