
Queensland Government Statistician's Office



Regional youth unemployment, Jul 23

Source: ABS, Labour force, Australia, detailed, released 24 August 2023, 11:30 am (AEST)

Table 1 Youth unemployment rate by SA4

SA4	Jul 22	Jul 23	Annual change
	-% -		percentage point
Brisbane - East	6.4	8.9	2.5
Brisbane - North	10.6	6.9	-3.8
Brisbane - South	4.8	6.1	1.3
Brisbane - West	10.8	10.3	-0.5
Brisbane Inner City	4.8	4.6	-0.1
Ipswich	13.6	13.9	0.3
Logan - Beaudesert	15.2	10.2	-5.0
Moreton Bay - North	10.7	9.5	-1.2
Moreton Bay - South	7.6	10.7	3.1
Cairns	12.1	8.0	-4.1
Darling Downs - Maranoa	10.5	6.9	-3.6
Central Queensland	7.8	10.3	2.5
Gold Coast	8.4	5.6	-2.8
Mackay - Isaac - Whitsunday	3.4	6.4	3.0
Queensland - Outback	39.6	23.4	-16.2
Sunshine Coast	10.1	6.3	-3.8
Toowoomba	10.7	7.0	-3.8
Townsville	5.1	5.3	0.2
Wide Bay	17.6	11.9	-5.7
Queensland	9.7	8.4	-1.3

Main findings

Note: Due to the high standard errors associated with regional labour force survey data, the ABS and QGSO recommend using 12-month averages to reduce the volatility of the underlying original data.

All data in this brief are based on 12-month moving averages.

- Brisbane Inner City SA4 had the lowest youth unemployment rate of all 19 SA4s during July 2023 with an unemployment rate of 4.6 per cent (Figure 1).
- Queensland Outback SA4 had the highest youth unemployment rate of all 19 SA4s during July 2023 with an unemployment rate of 23.4 per cent (Figure 1).
- Queensland Outback SA4 had the largest percentage point decrease in the youth unemployment rate of all 19 SA4s over the year to July 2023 with an unemployment rate decrease of 16.2 percentage points (Figure 2).
- Moreton Bay South SA4 had the largest percentage point increase in the youth unemployment rate of all 19 SA4s over the year to July 2023 with an unemployment rate increase of 3.1 percentage points (Figure 2).

Figure 1 Youth unemployment rate by SA4, July 2023

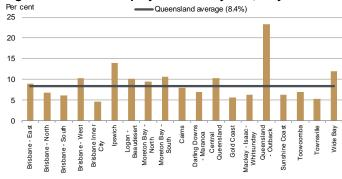
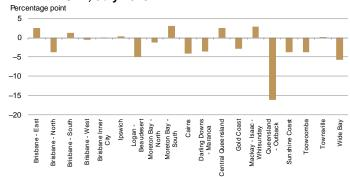


Figure 2 Annual change in youth unemployment rate by SA4, July 2023



Notes (Refer to website for more detailed notes):

Youth refers to persons aged 15 to 24 years.

SA4 = Statistical Area Level 4 (ASGS 2016 edition)

Data for Queensland as a whole are provided for reference purposes only.

The labour force statistics presented in this brief are on a sample basis and will include a sampling error.

Calculations are based on pre-rounded figures.

