

Queensland Government Statistician's Office



Regional labour force - Moreton Bay - North SA4, Nov 24

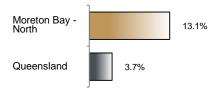
Source: ABS, Labour force, Australia, detailed, released 19 December 2024, 10:30 am (AEST)

Table 1 Labour force status, Moreton Bay - North SA4


	Year ending			Annual change	
	Nov 23	Oct 24	Nov 24	Ailliaal Ci	larige
		– persons —	1407 24	persons	%
Total employed	116,300	130.300	131,500	15.200	13.1
Total unemployed	7,600	7,400	6,900	-700	-9.2
Total labour force	123,900	137,700	138,400	14,500	11.7
Not in the labour force	109,600	102,400	102,200	-7,400	-6.7
Total persons 15+	233,500	240,100	240,700	7,100	3.0
Participation rate (%)	53.1	57.3	57.5		4.5 (a)
Unemployment rate (%)	6.2	5.4	5.0		-1.2 (a)

(a) Percentage point change.

Employment growth, annual



Unemployment rate



Key data

Employment (annual change)	. 13.1%
Unemployment rate	5.0%
Unemployment rate (annual change)	↓ 1.2 ppt
Participation rate	57.5%

ppt = percentage point

Main findings

Note: Due to the high standard errors associated with regional labour force direct survey estimates, the ABS and QGSO recommend using 12-month averages to reduce the volatility of the underlying original data.

All data in this brief are based on 12-month moving averages of direct survey estimates.

- The number of employed persons in Moreton Bay North SA4 in November 2024 was 131,500 persons, an increase of 15,200 employed persons, or 13.1% over the year (Figure 1).
- The unemployment rate in Moreton Bay North SA4 in November 2024 was 5.0 per cent, a decrease of 1.2 percentage points over the year. The unemployment rate for this area was the fourth-highest of all 19 SA4s within Queensland (Figure 2).
- The participation rate in Moreton Bay North SA4 in November 2024 was 57.5 per cent, an increase of 4.5 percentage points over the year (Table 1).

SA4 = Statistical Area Level 4 (ASGS 2016 edition)

Notes (refer to website for more detailed notes):

Data for Queensland as a whole are provided for reference purposes only.

The labour force statistics presented in this brief are on a sample basis and will include a sampling error.

Totals may differ due to rounding. Figures are rounded to nearest 100 persons. Calculations are based on pre-rounded figures.

Figure 1 Annual change in employment, Moreton Bay - North SA4

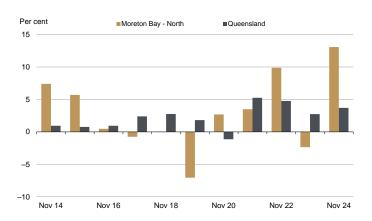


Figure 2 Unemployment rate by SA4, November 2024

