


Queensland Government Statistician's Office



# Regional labour force - Sunshine Coast SA4, Nov 24


Source: ABS, Labour force, Australia, detailed, released 19 December 2024, 10:30 am (AEST)

Table 1 Labour force status, Sunshine Coast SA4


	Year ending			Annual change	
	Nov 23	Oct 24	Nov 24		
	— persons —			persons	%
Total employed	218,800	226,000	225,900	7,100	3.3
Total unemployed	7,100	8,500	8,300	1,200	16.2
Total labour force	225,900	234,500	234,200	8,300	3.7
Not in the labour force	125,900	126,400	127,400	1,500	1.2
Total persons 15+	351,800	360,900	361,600	9,800	2.8
Participation rate (%)	64.2	65.0	64.8		0.6 (a)
Unemployment rate (%)	3.2	3.6	3.5		0.4 (a)

(a) Percentage point change.

#### Employment growth, annual



#### **Unemployment rate**



### Key data

Employment (annual change)	↑ 3.3%
Unemployment rate	3.5%
Unemployment rate (annual change)	↑ 0.4 ppt
Participation rate	64.8%

ppt = percentage point

## **Main findings**

Note: Due to the high standard errors associated with regional labour force direct survey estimates, the ABS and QGSO recommend using 12-month averages to reduce the volatility of the underlying original data.

All data in this brief are based on 12-month moving averages of direct survey estimates.

- The number of employed persons in Sunshine Coast SA4 in November 2024 was 225,900 persons, an increase of 7,100 employed persons, or 3.3% over the year (Figure 1).
- The unemployment rate in Sunshine Coast SA4 in November 2024 was 3.5 per cent, an increase of 0.4 percentage point over the year. The unemployment rate for this area was the eighth-lowest of all 19 SA4s within Queensland (Figure 2).
- The participation rate in Sunshine Coast SA4 in November 2024 was 64.8 per cent, an increase of 0.6 percentage point over the year (Table 1).

SA4 = Statistical Area Level 4 (ASGS 2016 edition)

Notes (refer to website for more detailed notes):

Data for Queensland as a whole are provided for reference purposes only.

The labour force statistics presented in this brief are on a sample basis and will include a sampling error.

Totals may differ due to rounding. Figures are rounded to nearest 100 persons. Calculations are based on pre-rounded figures.

Figure 1 Annual change in employment, Sunshine Coast SA4

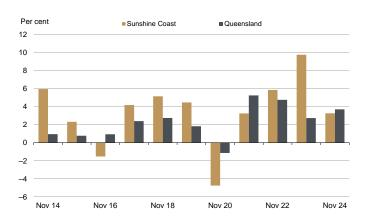


Figure 2 Unemployment rate by SA4, November 2024

