

Queensland Government Statistician's Office



Regional labour force – Moreton Bay - South SA4, Dec 24


Source: ABS, Labour force, Australia, detailed, released 23 January 2025, 10:30 am (AEST)

Table 1 Labour force status, Moreton Bay - South SA4

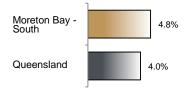
	Year ending			Annual change	
	Dec 23	Nov 24	Dec 24	7111144	ge
	— persons —			persons	%
Total employed	127,500	133,800	134,700	7,300	5.7
Total unemployed	5,200	6,500	6,700	1,500	28.9
Total labour force	132,700	140,300	141,500	8,800	6.6
Not in the labour force	49,000	46,200	45,500	-3,500	-7.1
Total persons 15+	181,700	186,600	187,000	5,300	2.9
Participation rate (%)	73.0	75.2	75.7		2.6 (a)
Unemployment rate (%)	3.9	4.7	4.8		0.8 (a)

(a) Percentage point change.

Employment growth, annual



Unemployment rate



Key data

Employment (annual change)	↑ 5.7%
Unemployment rate	4.8%
Unemployment rate (annual change)↑	
Participation rate	.75.7%

ppt = percentage point

Main findings

Note: Due to the high standard errors associated with regional labour force direct survey estimates, the ABS and QGSO recommend using 12-month averages to reduce the volatility of the underlying original data.

All data in this brief are based on 12-month moving averages of direct survey estimates.

- The number of employed persons in Moreton Bay South SA4 in December 2024 was 134,700 persons, an increase of 7,300 employed persons, or 5.7% over the year (Figure 1)
- The unemployment rate in Moreton Bay South SA4 in December 2024 was 4.8 per cent, an increase of 0.8 percentage point over the year. The unemployment rate for this area was the sixth-highest of all 19 SA4s within Queensland (Figure 2).
- The participation rate in Moreton Bay South SA4 in December 2024 was 75.7 per cent, an increase of 2.6 percentage points over the year (Table 1).

SA4 = Statistical Area Level 4 (ASGS 2016 edition)

Notes (refer to website for more detailed notes):

Data for Queensland as a whole are provided for reference purposes only.

The labour force statistics presented in this brief are on a sample basis and will include a sampling error.

Totals may differ due to rounding. Figures are rounded to nearest 100 persons. Calculations are based on pre-rounded figures.

Figure 1 Annual change in employment, Moreton Bay - South SA4

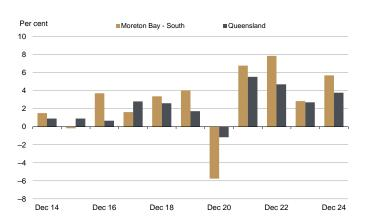


Figure 2 Unemployment rate by SA4, December 2024

