

Queensland Government Statistician's Office



# Regional labour force - Logan - Beaudesert SA4, Jan 25

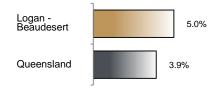
Source: ABS, Labour force, Australia, detailed, released 27 February 2025, 10:30 am (AEST)

Table 1 Labour force status, Logan - Beaudesert SA4

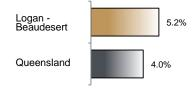
|                         | Year ending |             |         | Annual change |         |
|-------------------------|-------------|-------------|---------|---------------|---------|
|                         | Jan 24      | Dec 24      | Jan 25  |               |         |
|                         | _           | – persons — |         | persons       | %       |
| Total employed          | 198,700     | 206,600     | 208,700 | 9,900         | 5.0     |
| Total unemployed        | 9,600       | 12,000      | 11,500  | 2,000         | 20.5    |
| Total labour force      | 208,300     | 218,600     | 220,200 | 11,900        | 5.7     |
| Not in the labour force | 99,300      | 100,200     | 99,600  | 300           | 0.3     |
| Total persons 15+       | 307,700     | 318,800     | 319,800 | 12,100        | 3.9     |
| Participation rate (%)  | 67.7        | 68.6        | 68.9    |               | 1.1 (a) |
| Unemployment rate (%)   | 4.6         | 5.5         | 5.2     |               | 0.6 (a) |

(a) Percentage point change.

## Employment growth, annual



#### **Unemployment rate**



### Key data

| Employment (annual change)        | 个 5.0%    |
|-----------------------------------|-----------|
| Unemployment rate                 | 5.2%      |
| Unemployment rate (annual change) | ↑ 0.6 ppt |
| Participation rate                | 68.9%     |

ppt = percentage point

## **Main findings**

Note: Due to the high standard errors associated with regional labour force direct survey estimates, the ABS and QGSO recommend using 12-month averages to reduce the volatility of the underlying original data.

All data in this brief are based on 12-month moving averages of direct survey estimates.

- The number of employed persons in Logan Beaudesert SA4 in January 2025 was 208,700 persons, an increase of 9,900 employed persons, or 5.0% over the year (Figure 1).
- The unemployment rate in Logan Beaudesert SA4 in January 2025 was 5.2 per cent, an increase of 0.6 percentage point over the year. The unemployment rate for this area was the fifth-highest of all 19 SA4s within Queensland (Figure 2).
- The participation rate in Logan Beaudesert SA4 in January 2025 was 68.9 per cent, an increase of 1.1 percentage points over the year (Table 1).

SA4 = Statistical Area Level 4 (ASGS 2016 edition)

Notes (refer to website for more detailed notes):

Data for Queensland as a whole are provided for reference purposes only.

The labour force statistics presented in this brief are on a sample basis and will include a sampling error.

Totals may differ due to rounding. Figures are rounded to nearest 100 persons. Calculations are based on pre-rounded figures.

Figure 1 Annual change in employment, Logan - Beaudesert SA4

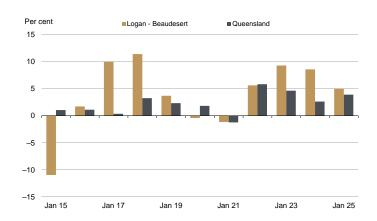


Figure 2 Unemployment rate by SA4, January 2025

