Queensland Government Statistician's Office



Regional labour force - Mackay - Isaac - Whitsunday SA4, Jan 25

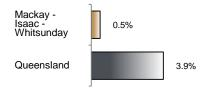
Source: ABS, Labour force, Australia, detailed, released 27 February 2025, 10:30 am (AEST)

Table 1 Labour force status, Mackay - Isaac - Whitsunday SA4

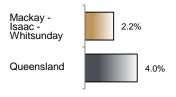
| | Year ending | | | Annual change | |
|-------------------------|-------------|---------|---------|---------------|----------|
| | Jan 24 | Dec 24 | Jan 25 | | |
| | — persons — | | | persons | % |
| Total employed | 103,500 | 103,700 | 104,000 | 500 | 0.5 |
| Total unemployed | 4,300 | 2,400 | 2,400 | -1,900 | -45.1 |
| Total labour force | 107,800 | 106,000 | 106,400 | -1,400 | -1.3 |
| Not in the labour force | 45,500 | 49,900 | 49,800 | 4,300 | 9.6 |
| Total persons 15+ | 153,300 | 156,000 | 156,200 | 2,900 | 1.9 |
| Participation rate (%) | 70.3 | 68.0 | 68.1 | | -2.2 (a) |
| Unemployment rate (%) | 4.0 | 2.2 | 2.2 | | -1.8 (a) |

(a) Percentage point change.

Employment growth, annual



Unemployment rate



Key data

| Employment (annual change) | ↑ 0.5% |
|-----------------------------------|---------|
| Unemployment rate | 2.2% |
| Unemployment rate (annual change) | 1.8 ppt |
| Participation rate | 68.1% |

ppt = percentage point

Main findings

Note: Due to the high standard errors associated with regional labour force direct survey estimates, the ABS and QGSO recommend using 12-month averages to reduce the volatility of the underlying original data.

All data in this brief are based on 12-month moving averages of direct survey estimates.

- The number of employed persons in Mackay Isaac -Whitsunday SA4 in January 2025 was 104,000 persons, an increase of 500 employed persons, or 0.5% over the year (Figure 1).
- The unemployment rate in Mackay Isaac Whitsunday SA4 in January 2025 was 2.2 per cent, a decrease of 1.8 percentage points over the year. The unemployment rate for this area was the second-lowest of all 19 SA4s within Queensland (Figure 2).
- The participation rate in Mackay Isaac Whitsunday SA4 in January 2025 was 68.1 per cent, a decrease of 2.2 percentage points over the year (Table 1).

SA4 = Statistical Area Level 4 (ASGS 2016 edition)

Notes (refer to website for more detailed notes):

Data for Queensland as a whole are provided for reference purposes only.

The labour force statistics presented in this brief are on a sample basis and will include a sampling error.

Totals may differ due to rounding. Figures are rounded to nearest 100 persons. Calculations are based on pre-rounded figures.

Figure 1 Annual change in employment, Mackay - Isaac - Whitsunday SA4

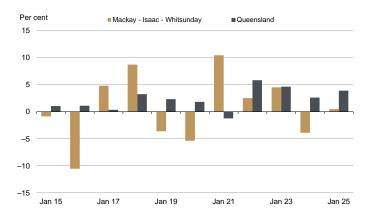


Figure 2 Unemployment rate by SA4, January 2025

