

4.0%

Queensland Government Statistician's Office

Regional labour force – Brisbane - West SA4, Feb 25

Source: ABS, Labour force, Australia, detailed, released 27 March 2025, 10:30 am (AEST)

Table 1 Labour force status, Brisbane - West SA4

	Year ending			Annual change	
	Feb 24	Jan 25	Feb 25		
	_	– persons —		persons	%
Total employed	110,800	111,800	111,400	600	0.5
Total unemployed	3,000	4,200	4,200	1,200	40.9
Total labour force	113,800	116,100	115,600	1,800	1.6
Not in the labour force	48,000	50,000	50,800	2,800	5.9
Total persons 15+	161,800	166,000	166,400	4,600	2.8
Participation rate (%)	70.3	69.9	69.5		–0.9 (a)
Unemployment rate (%)	2.6	3.7	3.6		1.0 (a)

(a) Percentage point change.

Employment growth, annual

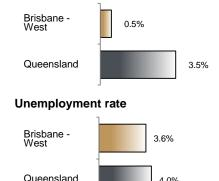


Figure 1 Annual change in employment, Brisbane - West SA4

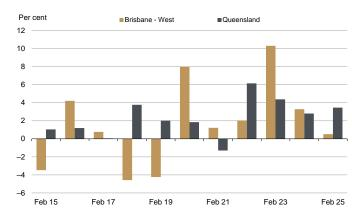
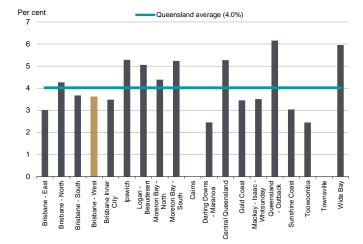


Figure 2 Unemployment rate by SA4, February 2025



Key data

Employment (annual change)	个 0.5%
Unemployment rate	3.6%
Unemployment rate (annual change)	↑ 1.0 ppt
Participation rate	69.5%

ppt = percentage point

Main findings

Note: Due to the high standard errors associated with regional labour force survey data, the ABS and QGSO recommend using 12-month averages to reduce the volatility of the underlying original data.

All data in this brief are based on 12-month moving averages.

Townsville and Cairns SA4s have no data due to collection issues following flooding in these regions. Data in Mackay - Isaac - Whitsunday SA4 represents combined estimates for 3 regions: Mackay - Isaac -Whitsunday, Townsville and Cairns SA4s. As such, the comparisons are made across 17 SA4s instead of the usual 19 SA4s.

- The number of employed persons in Brisbane West SA4 in February 2025 was 111,400 persons, an increase of 600 employed persons, or 0.5% over the year (Figure 1).
- The unemployment rate in Brisbane West SA4 in February . 2025 was 3.6 per cent, an increase of 1.0 percentage point over the year. The unemployment rate for this area was the eighth-lowest of all 17 SA4s within Queensland (Figure 2).
- The participation rate in Brisbane West SA4 in February 2025 was 69.5 per cent, a decrease of 0.9 percentage point over the year (Table 1).

SA4 = Statistical Area Level 4 (ASGS 2016 edition)

Notes (refer to website for more detailed notes):

Data for Queensland as a whole are provided for reference purposes only. The labour force statistics presented in this brief are on a sample basis and will include a sampling error.

Totals may differ due to rounding. Figures are rounded to nearest 100 persons. Calculations are based on pre-rounded figures.

