

Queensland Government Statistician's Office



Regional labour force – Logan - Beaudesert SA4, Feb 25


Source: ABS, Labour force, Australia, detailed, released 27 March 2025, 10:30 am (AEST)

Table 1 Labour force status, Logan - Beaudesert SA4


	Year ending			Annual change	
	Feb 24	Jan 25	Feb 25		
	_	– persons —		persons	%
Total employed	199,300	208,300	209,400	10,100	5.1
Total unemployed	9,500	11,500	11,100	1,600	17.3
Total labour force	208,800	219,800	220,500	11,700	5.6
Not in the labour force	99,900	99,500	99,700	-300	-0.3
Total persons 15+	308,700	319,300	320,200	11,500	3.7
Participation rate (%)	67.6	68.8	68.9		1.2 (a)
Unemployment rate (%)	4.6	5.2	5.1		0.5 (a)

(a) Percentage point change.

Employment growth, annual



Unemployment rate



Key data

Employment (annual change)	个 5.1%
Unemployment rate	5.1%
Unemployment rate (annual change)	. 个 0.5 ppt
Participation rate	68.9%

ppt = percentage point

Main findings

Note: Due to the high standard errors associated with regional labour force survey data, the ABS and QGSO recommend using 12-month averages to reduce the volatility of the underlying original data.

All data in this brief are based on 12-month moving averages.

Townsville and Cairns SA4s have no data due to collection issues following flooding in these regions. Data in Mackay - Isaac - Whitsunday SA4 represents combined estimates for 3 regions: Mackay - Isaac – Whitsunday, Townsville and Cairns SA4s. As such, the comparisons are made across 17 SA4s instead of the usual 19 SA4s.

- The number of employed persons in Logan Beaudesert SA4 in February 2025 was 209,400 persons, an increase of 10,100 employed persons, or 5.1% over the year (Figure 1).
- The unemployment rate in Logan Beaudesert SA4 in February 2025 was 5.1 per cent, an increase of 0.5 percentage point over the year. The unemployment rate for this area was the sixth-highest of all 17 SA4s within Queensland (Figure 2).
- The participation rate in Logan Beaudesert SA4 in February 2025 was 68.9 per cent, an increase of 1.2 percentage points over the year (Table 1).

SA4 = Statistical Area Level 4 (ASGS 2016 edition)

Notes (refer to website for more detailed notes):

Data for Queensland as a whole are provided for reference purposes only.

The labour force statistics presented in this brief are on a sample basis and will include a sampling error.

Totals may differ due to rounding. Figures are rounded to nearest 100 persons. Calculations are based on pre-rounded figures.

Figure 1 Annual change in employment, Logan - Beaudesert SA4

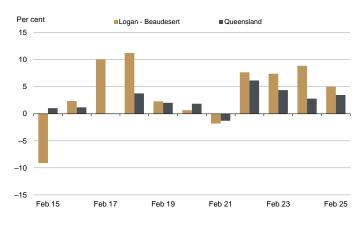


Figure 2 Unemployment rate by SA4, February 2025

