Queensland Government Statistician's Office



Regional labour force - Mackay - Isaac - Whitsunday SA4, Feb 25

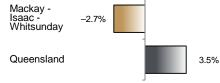
Source: ABS, Labour force, Australia, detailed, released 27 March 2025, 10:30 am (AEST)

Table 1 Labour force status, Mackay - Isaac - Whitsunday SA4

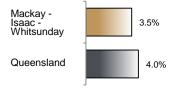
| | Year ending | | | Annual change | |
|-------------------------|-------------|---------|---------|---------------|----------|
| | Feb 24 | Jan 25 | Feb 25 | | |
| | — persons — | | | persons | % |
| Total employed | 375,200 | 366,700 | 365,200 | -10,000 | -2.7 |
| Total unemployed | 13,900 | 13,200 | 13,300 | -700 | -4.8 |
| Total labour force | 389,100 | 379,900 | 378,500 | -10,700 | -2.7 |
| Not in the labour force | 176,200 | 194,100 | 196,200 | 20,000 | 11.3 |
| Total persons 15+ | 565,400 | 574,000 | 574,700 | 9,300 | 1.6 |
| Participation rate (%) | 68.8 | 66.2 | 65.9 | | -3.0 (a) |
| Unemployment rate (%) | 3.6 | 3.5 | 3.5 | | -0.1 (a) |

(a) Percentage point change.

Employment growth, annual



Unemployment rate



Key data

| Employment (annual change) | ↓ 2.7% |
|-----------------------------------|------------------|
| Unemployment rate | |
| Unemployment rate (annual change) | ↓ 0.1 ppt |
| Participation rate | 65.9% |

ppt = percentage point

Main findings

Note: Due to the high standard errors associated with regional labour force survey data, the ABS and QGSO recommend using 12-month averages to reduce the volatility of the underlying original data.

All data in this brief are based on 12-month moving averages.

Townsville and Cairns SA4s have no data due to collection issues following flooding in these regions. Data in Mackay - Isaac - Whitsunday SA4 represents combined estimates for 3 regions: Mackay - Isaac – Whitsunday, Townsville and Cairns SA4s. As such, the comparisons are made across 17 SA4s instead of the usual 19 SA4s.

- The number of employed persons in Mackay Isaac -Whitsunday SA4 in February 2025 was 365,200 persons, a decrease of 10,000 employed persons, or 2.7% over the year (Figure 1).
- The unemployment rate in Mackay Isaac Whitsunday SA4 in February 2025 was 3.5 per cent, a decrease of 0.1 percentage point over the year. The unemployment rate for this area was the seventh-lowest of all 17 SA4s within Queensland (Figure 2).
- The participation rate in Mackay Isaac Whitsunday SA4 in February 2025 was 65.9 per cent, a decrease of 3.0 percentage points over the year (Table 1).

SA4 = Statistical Area Level 4 (ASGS 2016 edition)

Notes (refer to website for more detailed notes):

Data for Queensland as a whole are provided for reference purposes only.

The labour force statistics presented in this brief are on a sample basis and will include a sampling error.

Totals may differ due to rounding. Figures are rounded to nearest 100 persons. Calculations are based on pre-rounded figures.

Figure 1 Annual change in employment, Mackay - Isaac - Whitsunday SA4

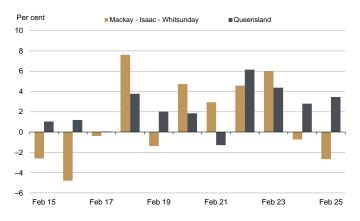


Figure 2 Unemployment rate by SA4, February 2025

