

Queensland Government Statistician's Office



Regional labour force – Moreton Bay - South SA4, Feb 25

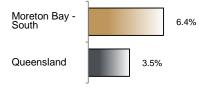
Source: ABS, Labour force, Australia, detailed, released 27 March 2025, 10:30 am (AEST)

Table 1 Labour force status, Moreton Bay - South SA4


	Year ending			Annual change	
	Feb 24	Jan 25	Feb 25		
	— persons —			persons	%
Total employed	127,200	135,100	135,300	8,100	6.4
Total unemployed	5,300	7,200	7,500	2,200	40.9
Total labour force	132,500	142,300	142,800	10,300	7.8
Not in the labour force	50,200	44,800	44,700	-5,500	-10.9
Total persons 15+	182,600	187,100	187,500	4,800	2.6
Participation rate (%)	72.5	76.0	76.2		3.6 (a)
Unemployment rate (%)	4.0	5.1	5.2		1.2 (a)

(a) Percentage point change.

Employment growth, annual



Unemployment rate



Key data

Employment (annual change)	个 6.4%
Unemployment rate	5.2%
Unemployment rate (annual change)	
Participation rate	76.2%
i articipation rate	1 0.2 /0

ppt = percentage point

Main findings

Note: Due to the high standard errors associated with regional labour force survey data, the ABS and QGSO recommend using 12-month averages to reduce the volatility of the underlying original data.

All data in this brief are based on 12-month moving averages.

Townsville and Cairns SA4s have no data due to collection issues following flooding in these regions. Data in Mackay - Isaac - Whitsunday SA4 represents combined estimates for 3 regions: Mackay - Isaac – Whitsunday, Townsville and Cairns SA4s. As such, the comparisons are made across 17 SA4s instead of the usual 19 SA4s.

- The number of employed persons in Moreton Bay South SA4 in February 2025 was 135,300 persons, an increase of 8,100 employed persons, or 6.4% over the year (Figure 1).
- The unemployment rate in Moreton Bay South SA4 in February 2025 was 5.2 per cent, an increase of 1.2 percentage points over the year. The unemployment rate for this area was the fifth-highest of all 17 SA4s within Queensland (Figure 2).
- The participation rate in Moreton Bay South SA4 in February 2025 was 76.2 per cent, an increase of 3.6 percentage points over the year (Table 1).

SA4 = Statistical Area Level 4 (ASGS 2016 edition)

Notes (refer to website for more detailed notes):

Data for Queensland as a whole are provided for reference purposes only.

The labour force statistics presented in this brief are on a sample basis and will include a sampling error.

Totals may differ due to rounding. Figures are rounded to nearest 100 persons. Calculations are based on pre-rounded figures.

Figure 1 Annual change in employment, Moreton Bay - South SA4

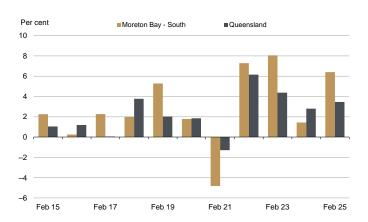


Figure 2 Unemployment rate by SA4, February 2025

