

4.0%

Queensland Government Statistician's Office

Regional labour force – Brisbane - South SA4, Mar 25

Source: ABS, Labour force, Australia, detailed, released 24 April 2025, 11:30 am (AEST)

Table 1 Labour force status, Brisbane - South SA4

	Year ending			Annual change	
	Mar 24	Feb 25	Mar 25		
	-	– persons —		persons	%
Total employed	220,700	228,400	227,200	6,500	3.0
Total unemployed	8,800	8,700	9,800	1,000	11.2
Total labour force	229,500	237,100	237,000	7,500	3.3
Not in the labour force	98,100	99,700	100,600	2,400	2.5
Total persons 15+	327,700	336,800	337,600	9,900	3.0
Participation rate (%)	70.0	70.4	70.2		0.2 (a)
Unemployment rate (%)	3.9	3.7	4.1		0.3 (a)

(a) Percentage point change.

Employment growth, annual

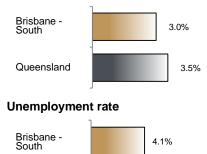


Figure 1 Annual change in employment, Brisbane - South SA4

Queensland

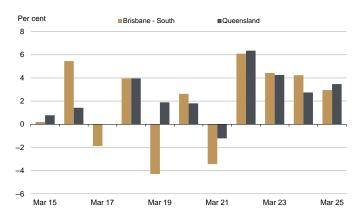
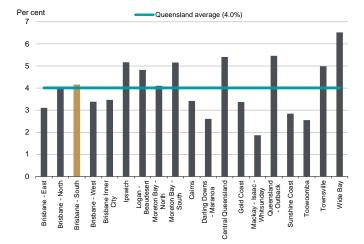


Figure 2 Unemployment rate by SA4, March 2025



Key data

Employment (annual change)	个 3.0%
Unemployment rate	4.1%
Unemployment rate (annual change)	. 个 0.3 ppt
Participation rate	70.2%
•	

ppt = percentage point

Main findings

Note: Due to the high standard errors associated with regional labour force survey data, the ABS and QGSO recommend using 12-month averages to reduce the volatility of the underlying original data.

All data in this brief are based on 12-month moving averages.

The ABS has imputed sample responses in Moreton Bay - North and Townsville SA4 regions for March 2025 and Townsville SA4 for February 2025 due to recent natural disasters. The ABS recommends caution when using data from these impacted regions for analysis.

- The number of employed persons in Brisbane South SA4 in March 2025 was 227,200 persons, an increase of 6,500 employed persons, or 3.0% over the year (Figure 1).
- The unemployment rate in Brisbane South SA4 in March 2025 was 4.1 per cent, an increase of 0.3 percentage point over the year. The unemployment rate for this area was the eighth-highest of all 19 SA4s within Queensland (Figure 2).
- The participation rate in Brisbane South SA4 in March 2025 was 70.2 per cent, an increase of 0.2 percentage point over the year (Table 1).

SA4 = Statistical Area Level 4 (ASGS 2016 edition)

Notes (refer to website for more detailed notes):

Data for Queensland as a whole are provided for reference purposes only. The labour force statistics presented in this brief are on a sample basis and will include a sampling error.

Totals may differ due to rounding. Figures are rounded to nearest 100 persons. Calculations are based on pre-rounded figures.

