Queensland Government Statistician's Office



Regional labour force - Central Queensland SA4, Apr 25

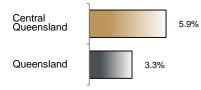
Source: ABS, Labour force, Australia, detailed, released 22 May 2025, 11:30 am (AEST)

Table 1 Labour force status, Central Queensland SA4


	Year ending			Annual change	
	Apr 24	Mar 25	Apr 25		
	_	– persons —		persons	%
Total employed	123,800	131,400	131,200	7,400	5.9
Total unemployed	5,900	7,500	7,500	1,600	27.4
Total labour force	129,700	138,900	138,700	9,000	6.9
Not in the labour force	60,700	54,200	54,700	-6,100	-10.0
Total persons 15+	190,500	193,100	193,400	2,900	1.5
Participation rate (%)	68.1	71.9	71.7		3.6 (a)
Unemployment rate (%)	4.6	5.4	5.4		0.9 (a)

(a) Percentage point change.

Employment growth, annual



Unemployment rate



Key data

Employment (annual change)	个 5.9%
Unemployment rate	5.4%
Unemployment rate (annual change)	↑ 0.9 ppt
Participation rate	71.7%

ppt = percentage point

Main findings

Note: Due to the high standard errors associated with regional labour force survey data, the ABS and QGSO recommend using 12-month averages to reduce the volatility of the underlying original data.

All data in this brief are based on 12-month moving averages.

The ABS has imputed sample responses in Townsville SA4 for February 2025, March 2025 and April 2025 and Moreton Bay - North SA4 for March 2025 due to recent natural disasters. The ABS recommends caution when using data from these impacted regions for analysis.

- The number of employed persons in Central Queensland SA4 in April 2025 was 131,200 persons, an increase of 7,400 employed persons, or 5.9% over the year (Figure 1).
- The unemployment rate in Central Queensland SA4 in April 2025 was 5.4 per cent, an increase of 0.9 percentage point over the year. The unemployment rate for this area was the third-highest of all 19 SA4s within Queensland (Figure 2).
- The participation rate in Central Queensland SA4 in April 2025 was 71.7 per cent, an increase of 3.6 percentage points over the year (Table 1).

SA4 = Statistical Area Level 4 (ASGS 2016 edition)

Notes (refer to website for more detailed notes):

Data for Queensland as a whole are provided for reference purposes only.

The labour force statistics presented in this brief are on a sample basis and will include a sampling error.

Totals may differ due to rounding. Figures are rounded to nearest 100 persons. Calculations are based on pre-rounded figures.

Figure 1 Annual change in employment, Central Queensland SA4

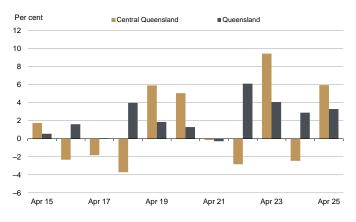


Figure 2 Unemployment rate by SA4, April 2025

