

Queensland Government Statistician's Office



Regional labour force - Moreton Bay - South SA4, Apr 25

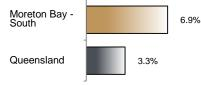
Source: ABS, Labour force, Australia, detailed, released 22 May 2025, 11:30 am (AEST)

Table 1 Labour force status, Moreton Bay - South SA4

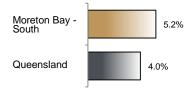
	Year ending			Annual change	
	Apr 24	Mar 25	Apr 25	7 iiii aai oii	ungo
	— persons —			persons	%
Total employed	127,400	135,800	136,200	8,800	6.9
Total unemployed	5,500	7,400	7,400	2,000	35.9
Total labour force	132,800	143,200	143,600	10,800	8.1
Not in the labour force	50,700	44,600	44,600	-6,100	-12.0
Total persons 15+	183,600	187,900	188,200	4,700	2.5
Participation rate (%)	72.4	76.2	76.3		3.9 (a)
Unemployment rate (%)	4.1	5.2	5.2		1.1 (a)

(a) Percentage point change.

Employment growth, annual



Unemployment rate



Key data

Employment (annual change)	个 6.9%
Unemployment rate	5.2%
Unemployment rate (annual change)	↑ 1.1 ppt
Participation rate	76.3%

ppt = percentage point

Main findings

Note: Due to the high standard errors associated with regional labour force survey data, the ABS and QGSO recommend using 12-month averages to reduce the volatility of the underlying original data.

All data in this brief are based on 12-month moving averages.

The ABS has imputed sample responses in Townsville SA4 for February 2025, March 2025 and April 2025 and Moreton Bay - North SA4 for March 2025 due to recent natural disasters. The ABS recommends caution when using data from these impacted regions for analysis.

- The number of employed persons in Moreton Bay South SA4 in April 2025 was 136,200 persons, an increase of 8,800 employed persons, or 6.9% over the year (Figure 1).
- The unemployment rate in Moreton Bay South SA4 in April 2025 was 5.2 per cent, an increase of 1.1 percentage points over the year. The unemployment rate for this area was the fifth-highest of all 19 SA4s within Queensland (Figure 2).
- The participation rate in Moreton Bay South SA4 in April 2025 was 76.3 per cent, an increase of 3.9 percentage points over the year (Table 1).

SA4 = Statistical Area Level 4 (ASGS 2016 edition)

Notes (refer to website for more detailed notes):

Data for Queensland as a whole are provided for reference purposes only.

The labour force statistics presented in this brief are on a sample basis and will include a sampling error.

Totals may differ due to rounding. Figures are rounded to nearest 100 persons. Calculations are based on pre-rounded figures.

Figure 1 Annual change in employment, Moreton Bay - South SA4

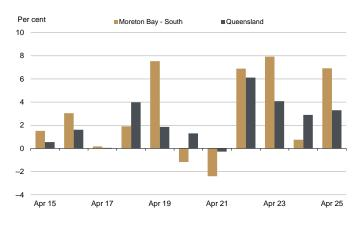


Figure 2 Unemployment rate by SA4, April 2025

