

Queensland Government Statistician's Office

# Building approvals, March 2023

Source: ABS, Building approvals, Australia, released 8 May 2023, 11:30 am (AEST)

## Key data

Total dwelling approvals monthly c	hange (trend):
Queensland	
Australia	↓ 3.7%

#### 

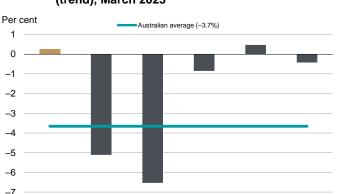
## Main findings

### **Dwelling approvals**

- The trend estimate for total dwelling units approved in Queensland in March 2023 was 3,157, 0.3% higher than the February 2023 figure. The national trend estimate for total dwelling approvals decreased 3.7% during the month.
- The trend estimate for the number of private sector house approvals in Queensland decreased 0.1% in March 2023, with a total of 1,647 houses approved. Australia's trend estimate for the number of private sector house approvals was 8,154, a decrease of 1.2% from the February 2023 figure.
- In March 2023, trend total dwelling units approved in Queensland accounted for 25.0% of Australia's total dwelling unit approvals. Private sector house approvals in Queensland accounted for 20.2% of Australia's private sector house approvals.
- The trend nominal value of residential building work approved in Queensland increased 1.5% in March 2023 to a total of \$1,739.9 million. Australia's trend value of residential building work approved decreased 1.4% during the month to \$6,821.6 million.
- In annual terms, the trend estimate for total dwelling units approved in Queensland in March 2023 was 6.6% higher than the March 2022 estimate. In comparison, total dwelling units approved in Australia decreased 21.5% over the same period.

#### Non-residential building approvals

• The trend value of non-residential buildings approved in Queensland in March 2023 was \$853.6 million, an increase of 0.1% over the month. The value of non-residential buildings approved in Australia in March 2023 was \$5,127.9 million, a decrease of 0.4% over the month.



## Figure 2 Monthly change in total dwelling units approved (trend)

Vic.

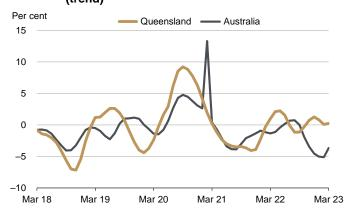
SA

WA

Tas.

Qld

NSW





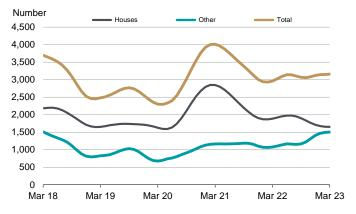


Figure 1 Monthly change in total dwelling units approved (trend), March 2023



